
QB-1604

Equipment Manufacturer




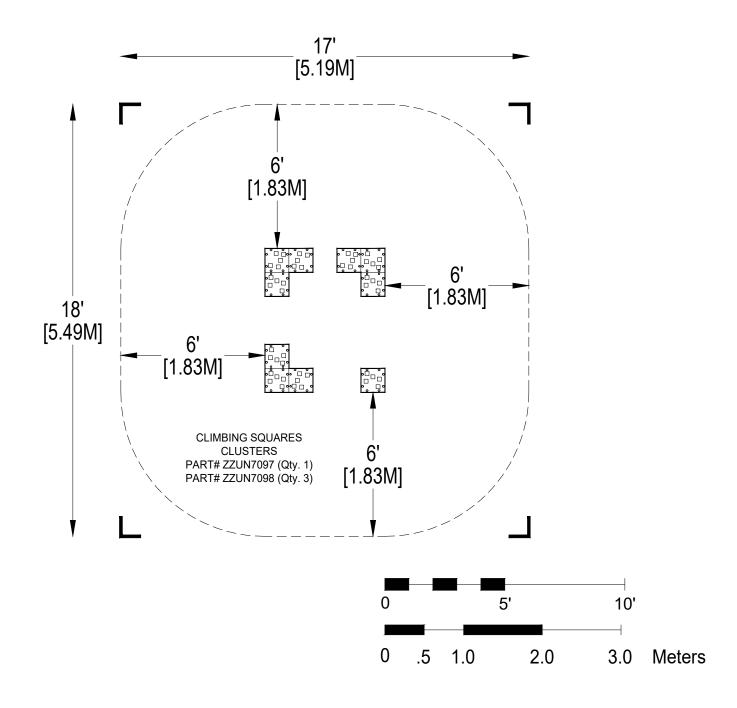


QB-1604

Equipment Manufacturer









PLAYWORLD SYSTEMS, INC.

1000 Buffalo Road Lewisburg, PA 17837-9795 USA

EQUIPMENT SIZE:

5' x 6' x 2'

1,52M x 1,83M x 0,61M

USE ZONE: **17' x 18'**

5,19M x 5,49M

AREA: 276 SqFt. PERIMETER: 60 Ft.

25,64 SqM.

18,29M

FALL HEIGHT:

2 Ft. 0,61M

USER CAPACITY:

AGE GROUP:

2-12

✓ ASTM F1487-11

✓ CPSC #325



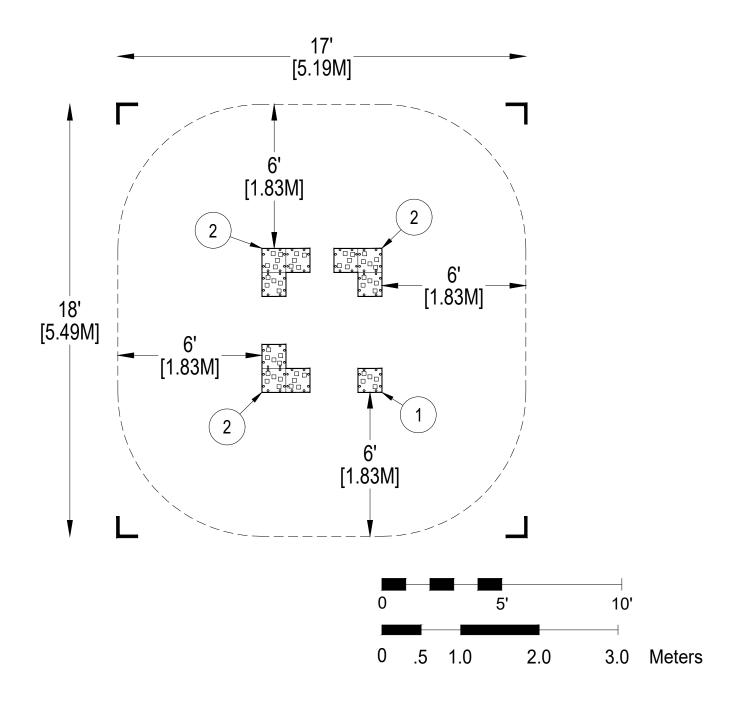
B

PROJECT NO: QB-1604A	SCALE: 1/4"=1'-0"				
DRAWN BY:	Paper Size				
M MEDT7	· ·				

M. MERTZ

DATE: 04-OCT-16

*PLAYGROUND SUPERVISION REQUIRED





PLAYWORLD SYSTEMS, INC.

1000 Buffalo Road Lewisburg, PA 17837-9795 USA

EQUIPMENT SIZE:

5' x 6' x 2'

1,52M x 1,83M x 0,61M

USE ZONE: **17' x 18'**

5,19M x 5,49M

AREA: 276 SqFt. PERIMETER: 60 Ft.

25,64 SqM.

18,29M

FALL HEIGHT: 2 Ft.

0,61M

USER CAPACITY:

7

AGE GROUP:

2-12

✓ ASTM F1487-11

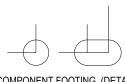
✓ CPSC #325

04-OCT-16



PROJECT NO: QB-1604A	SCALE: 1/4"=1'-0"					
DRAWN BY: M. MERTZ	Paper Size					
DATE:	B					

*PLAYGROUND SUPERVISION REQUIRED



FOOTING LEGEND

> PLAYWORLD

COMPONENT FOOTING (DETAIL 3)



SPIRAL SLIDE CENTER POST FOOTING (DETAIL1)



CATALOG PRE-DESIGN

BLOCKFIE

SUPPORT POST FOOTING (DETAIL 1 or 4) (112" INDICATES POST LENGTH)



CANTILEVER, "T" POST, AND COMPONENT POST FOOTING (DETAIL 2)
(ZZCH1850 INDICATES PART NUMBER)



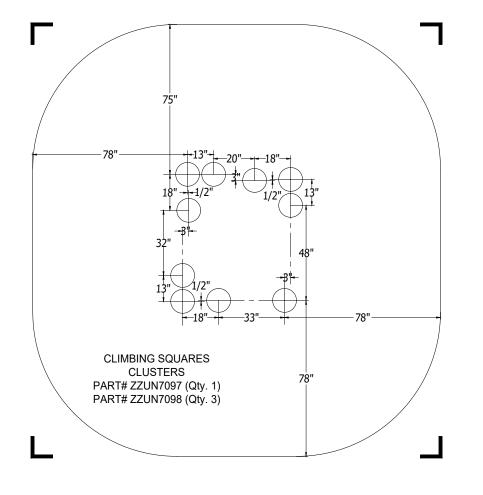
GROUND ZERO POST FOOTING (DETAIL 2) (144" INDICATES POST LENGTH)

SCALE: 1/4"=1'-0"

Paper Size

B

PROJECT NO: QB-1604A DRAWN BY: M. MERTZ DATE: 04-OCT-16



Design Number: QB-1604A - Bill Of Material

Ref.

No.	Part No.	Description	Quantity
	Climbers		
1	ZZUN7097	CLIMBING SQUARES- CLUSTER 1	1
2	ZZUN7098	CLIMBING SQUARES- CLUSTER 2	3
	Additional T	ool & Maintenance Kits	
3	ZZCHGUID	CHALLENGER GUIDELINES	1
4	ZZUN9910	SURFACING WARNING LABEL KIT	1
5	ZZUN9936	MAINTENANCE BOOK	1

Design Number: QB-1604A - Compliance and Technical Data

Reference Document: ASTM F1487

Ref. No.	Part No.	Qty.	Description	Unit ASTM Status	Total Weight (lbs)	Pre- Consum Recycled Co (lbs)	ontent	CO2e Footprint (kgs)	Users	Install Hours	Concrete (Yds3)	Active Play Events
1	ZZUN7097	1	CLIMBING SQUARES- CLUSTER 1	Certified	21.09			69	1	0.50	0.03	1
2	ZZUN7098	3	CLIMBING SQUARES- CLUSTER 2	Certified	146.31			566	6	7.50	0.27	3
3	ZZCHGUID	1	CHALLENGER GUIDELINES	N/A	0.00			1	0	0.25	0.00	0
4	ZZUN9910	1	SURFACING WARNING LABEL KIT	Certified	0.05			1	0	0.25	0.00	0
5	ZZUN9936	1	MAINTENANCE BOOK	N/A	1.00			TBD	0	0.25	0.00	0
				Totals:	168.45	21	43	636	7	8.75	0.30	4
					75.80 Kg	y 9 Kg	19	Kg 1 I	Metric T	ons	0.23	m3

Friday, August 04, 2017 Page 1 of 2 Playworld.com

Design Number: QB-1604A - Compliance and Technical Data

Reference Document: ASTM F1487

				Pre- Post-					
		Unit	Total	Consumer	CO2e				Active
Ref.		ASTM	Weight	Recycled Content	Footprint		Install	Concrete	Play
No. Part No.	Qty. Description	Status	(lbs)	(lbs)	(kgs)	Users	Hours	(Yds3)	Events



ASTM F1487

The lay-out for this custom playscape, design number QB-1604A, has been configured to meet the requirements of the ASTM F1487 standard. In addition, each of the above components listed as "Certified" have been tested and are IPEMA certified. Components listed as "Not Applicable" do not fall within the scope of the ASTM F1487 standard and have not been tested. IPEMA certification can be verified on the IPEMA website, www.ipema.org. In the interest of playground safety, IPEMA provides a Third Party Certification Service which validates compliance.

2010 ADA Standards for Accessible Design

The lay-out was also designed to meet the 2010 Standards published 15-Sep-2010, by the Department of Justice when installed over a properly maintained surfacing material that is in compliance with ASTM F1951 "Accessibility of Surface Systems Under and Around Playground Equipment" as well as ASTM F1292, "Impact Attenuation of Surfacing Materials Within the Use Zone of Playground Equipment", appropriate for the fall height of the structure.

Installation Times

Installation times are based on one experienced installer. A crew of three experienced individuals can perform the installation within the given time, each member working 1/3 of the given hours. [Eg. Installation Time = 30 hours. For a crew of three, each member will work 10 hours on the installation for a total of 30 hours on the project.]

Carbon Footprint

The CO2e (carbon footprint given in Kilograms and Metric Tons) listed above is a measure of the environmental impact this play structure represents from harvesting raw materials to the time it leaves our shipping dock. Playworld Systems nurtures a total corporate culture that is focused on eliminating carbon producing processes and products, reducing our use of precious raw materials, reusing materials whenever possible and recycling materials at every opportunity. Playworld Systems elected to adopt the Publicly Available Specification; PAS 2050 as published by the British Standards Institute and sponsored by Defra and the Carbon Trust. The PAS 2050 has gained international acceptance as a specification that measures the greenhouse gas emissions in services and goods throughout their entire life cycle.

Pre-Consumer Recycle Content

A measurement, in pounds, that qualifies the amount of material that was captured as waste and diverted from landfill during an initial manufacturing process and is being redirected to a separate manufacturing process to become a different product. E.g. 100% of our Aluminum Tubing is made from captured waste material during the manufacturing process of extruded Aluminum products such as rods, flat bars and H-channels.

Post-Consumer Recycle Content

A measurement, in pounds, that qualifies the amount of material that was once another product that has completed its lifecycle and has been diverted from a landfill as a solid waste through recycling and is now being used in a Playworld Systems' product. E.g. **20% to 40% of the steel in our steel tubing and sheet steel have been diverted from landfills. Automobiles are scrapped and recyclable steel is purchased by the steel mill that produces our raw product. ** The amount of Post-Consumer recycled steel fluctuates daily based on the availability of the recycled steel.

